Next Generation Molecular Biology Methods for Advancing the Activated Sludge Process

Christopher M. Sales

Assistant Professor Drexel University

AAEES WORKSHOP 100 YEARS OF THE ACTIVATE SLUDGE PROCESS



NJWEA 99th Annual Conference May 12, 2014





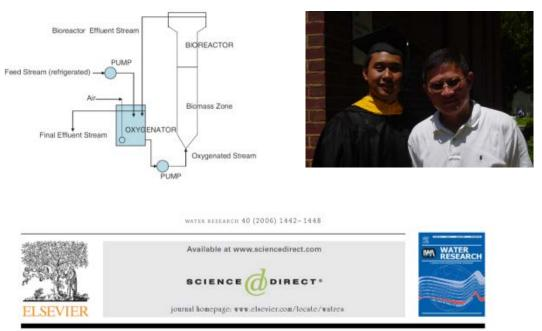
Outline

- ASP, Molecular Biology, & ME
- Dogma of Molecular Biology
- History of Molecular Biology and ASP
- Next-Generation Molecular Biology Methods
- Applications of Next-Generation Molecular Biology Methods to ASP

ACTIVATED SLUDGE PROCESS, MOLECULAR BIOLOGY, AND ME

Undergraduate Research

Dr. Wen K. Shieh's Bioenvironmental Engineering Laboratory
Developed novel bioreactors seeded with activated sludge



Performance of an aerobic/anaerobic hybrid bioreactor under the nitrogen deficient and low F/M conditions

Christopher M. Sales^a, Wen K. Shieh^{b,*}

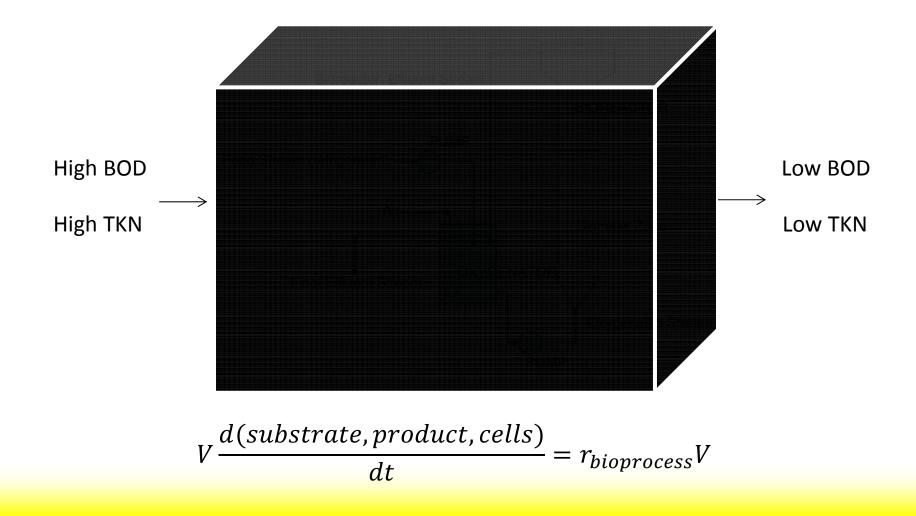
⁹Department of Civil and Environmental Engineering, University of California, Berkeley, CA 94720, USA ^bDepartment of Chemical & Biomolecular Engineering University of Pennsylvania Philadelphia, PA 19104-6393, USA






"Black Box"

Applied reactor theory and chemical kinetics to study and engineer the bioreactor but knew very little about the microbes.



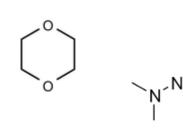
What's inside the "Black Box"?

What microbes are there? What are they doing? How do they do it?



Doctoral Studies

- Applied Environmental Microbiology and Molecular Biology
 - <u>PhD Advisor</u>: Lisa Alvarez-Cohen
 - <u>Thesis</u>: "Functional Genomics of Bacterial Degradation of the Emerging Contaminants: 1,4-dioxane and N-nitrosodimethylamine (NDMA)"




Microarrays for Transcriptomics



Quantiative PCR for gene expression





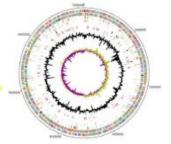


Isolation of genomic DNA

P. dioxanivorans CB1190



Genome sequencing

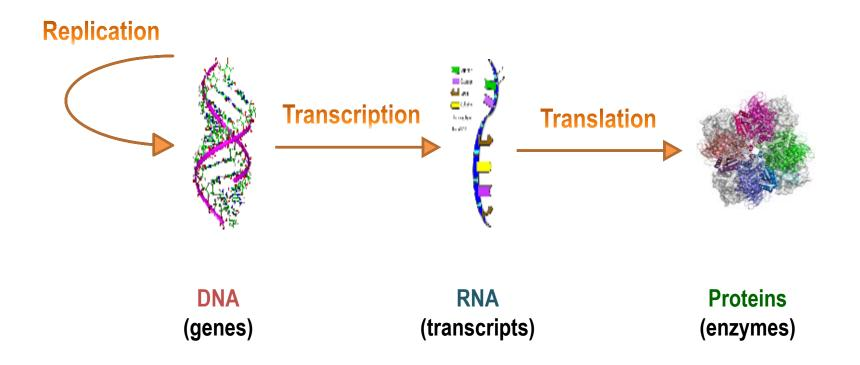


Genome Map



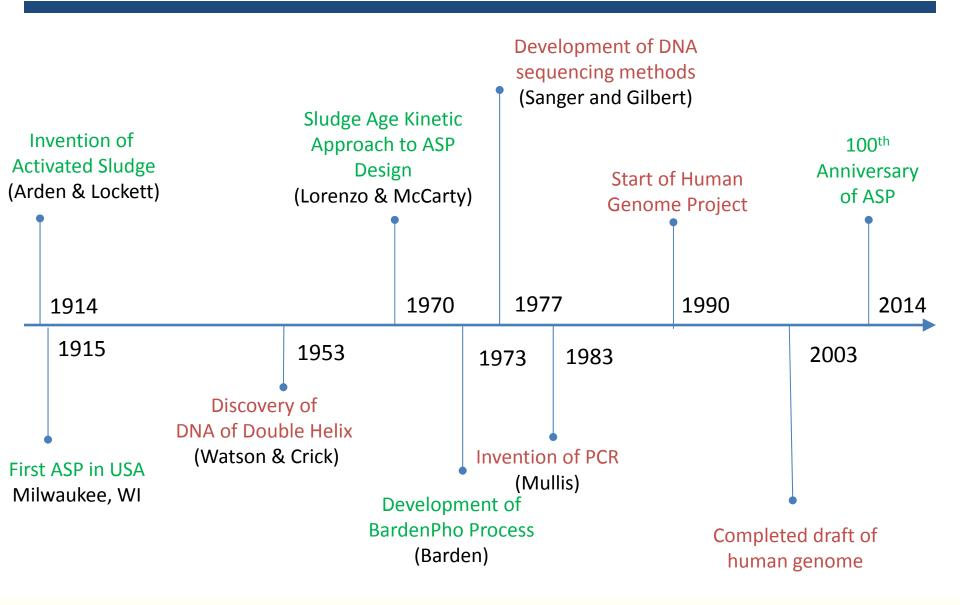
Central Dogma of Molecular Biology

Biochemical reactions are catalyzed by enzymes!



HISTORY OF THE ACTIVATED SLUDGE PROCESS AND MOLECULAR BIOLOGY

History of ASP and Molecular Biology

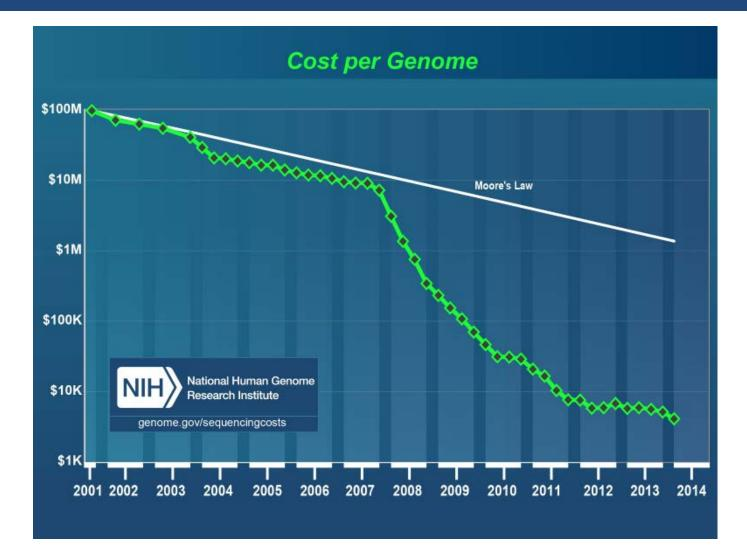


Rapid Advances in Next-Generation Sequencing

Human genome ~ 3 Bacterial genome ~	5-10 MB	Nuoncing	I	ina MiSeq/NextSeq 100-200bp 2 GB/run lumina HiSeq 500/2000/2500
2000	454 Pyrosequ 200-400 0.1-1 GB/ 2000 2005		2010	100-200bp 300 GB/run 2014
Sanger 800 bp 0.01 GB/run	Illum G 2	ina/Solexa AI/GAII 5-50 bp 0 GB/run	lon Nar 20	Torrent Pacific hopore Biosciences 00 bp 3,000 bp GB/run 0.1 GB/run

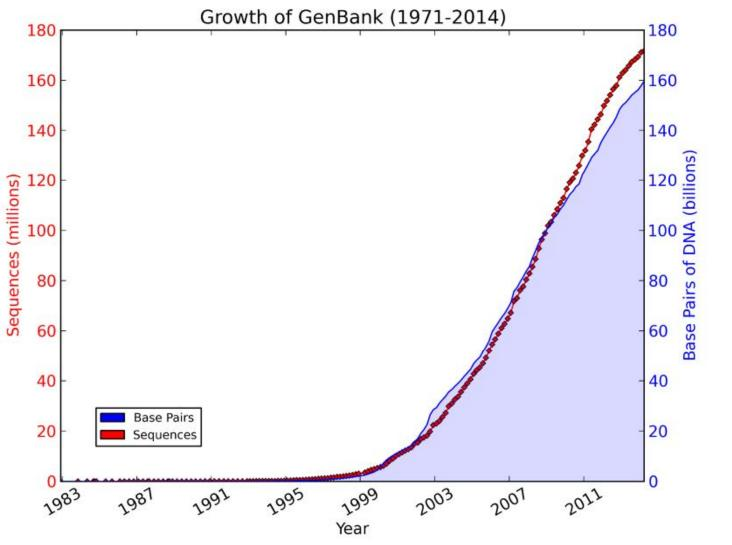
Increasing speeds, Increasing throughput, Decreasing Costs

Rapid Advances in Next-Generation Sequencing



<u>Moore's law</u>: long-term trend in the computer hardware industry that involves the doubling of 'compute power' every two years for the same cost

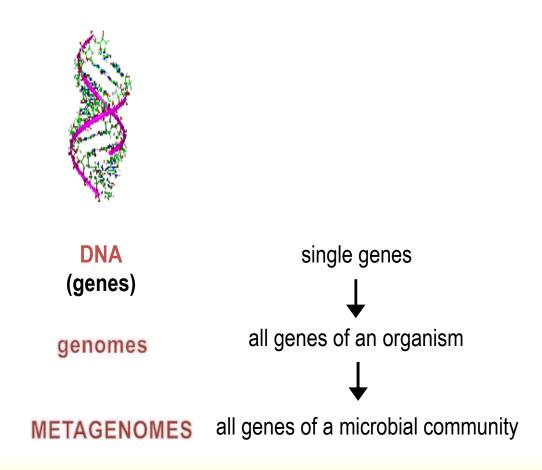
Rapid Advances in Next-Generation Sequencing



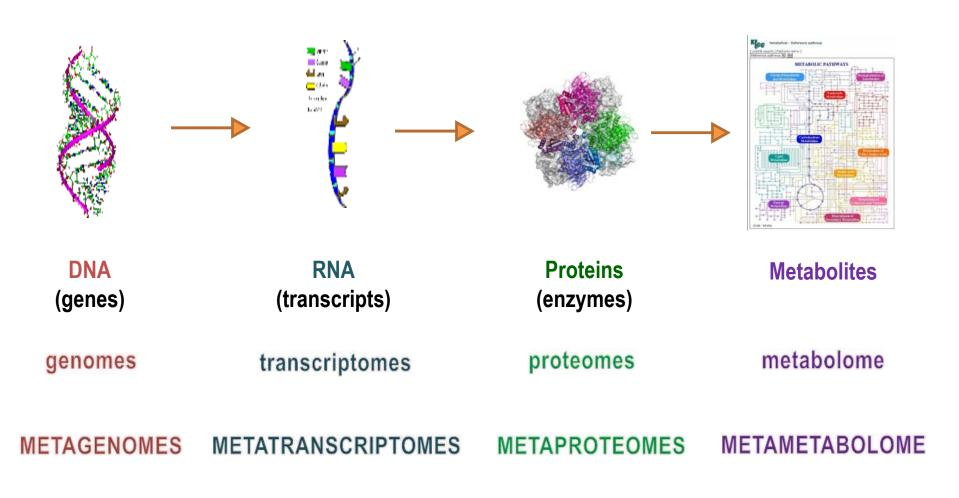
http://genome.ist.unomaha.edu/cgi-bin/genbank.cgi

Era of "omes" and "omics"

Advances in high throughput techniques, such as next generation sequencing technologies, enable the study of "everything" in microbiology.




Era of "omes" and "omics"



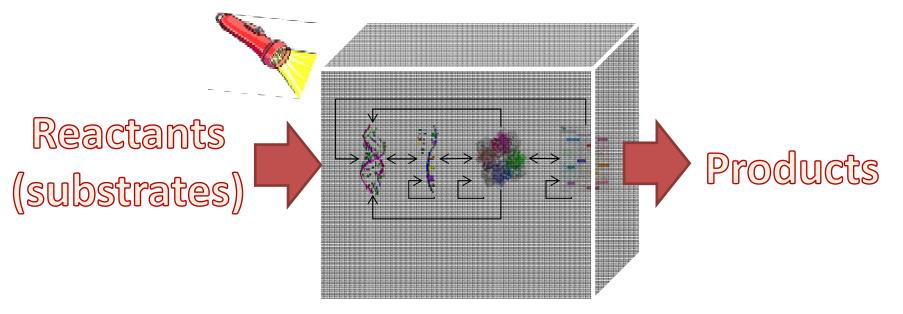
Application of "omics" to ASP

"Omics" technologies provide tools for a systems biology approach to study the complex interactions that are central to the physiology and function of environmental biological processes, such as the ASP



Application of "omics" to ASP

"Omics" technologies provide tools for a systems biology approach to study the complex interactions that are central to the physiology and function of environmental biological processes, such as the ASP



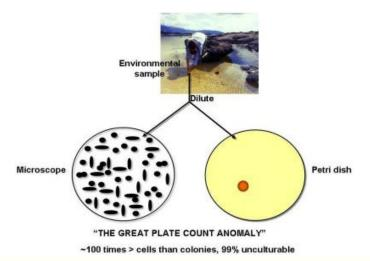
APPLICATION OF OMICS TO ASP


Example:

Enhanced Biological Phosphorous Removal (EBPR)

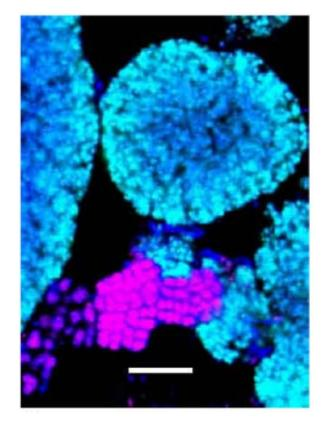
Microbial Misconceptions of the EBPR

- Fuhs and Chen (1978) implicated *Acinetobacter* spp. as being the key organism in EBPR via culturing methods
- However, 16s clone libraries (culture-independent) studies, by Bond et al (1995), identified *Rhodocyclus* group of bacteria as being more dominant in phosphate-removing sludge (gray) than non-phophsate-removing sludge (black).
- Great Plate Count Anomaly



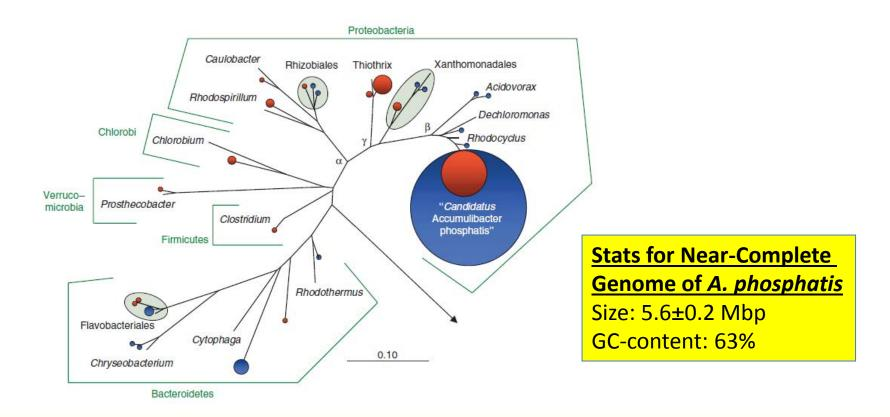


- Garcia Martin et al (2006) Nat Biotechnol
 - Sludge from 2 lab-scale SBRs performing EBPR:
 - Madison, Wisconsin (US)
 - Brisbane, Australia (OZ)
 - Shotgun sequenced libraries of DNA extracted from each sludge using the Sanger method: 98 Mbp (US) and 78 Mbp (OZ)
 - Previously, Candidatus Accumulibacter phosphatis [cyan; all other bacteria, pink] comprised 80% (US) and 60% (OZ) of community by fluorescence in situ hybridization (FISH)

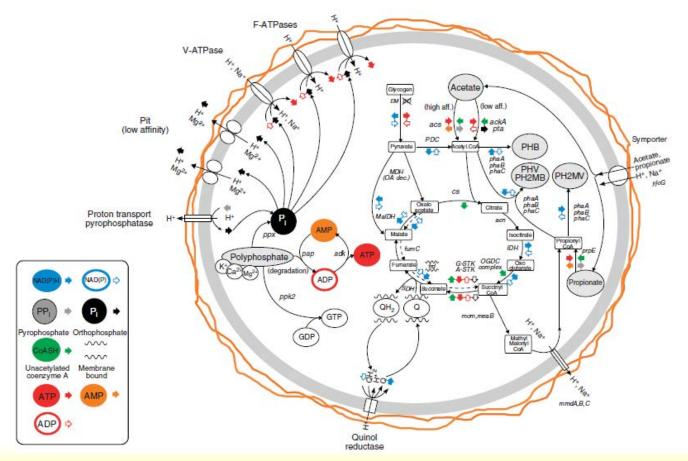


Oehmen et al (2006) J Biotechnol

- Garcia Martin et al (2006)
 - From shotgun metagenomic data, 16s rRNA genes also showed that Accumulibacter phosphastis was dominant in the US (blue) and OZ (red) sludges

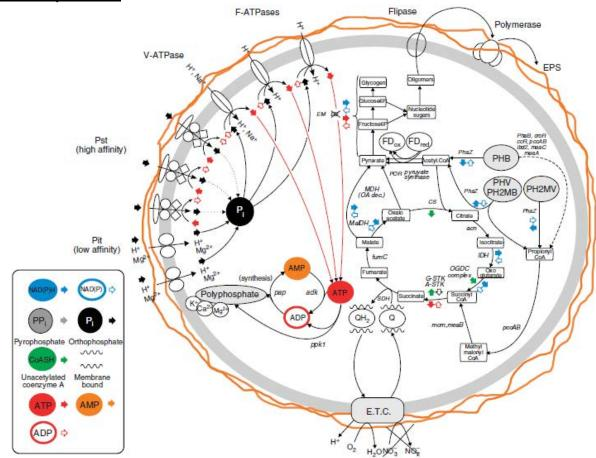


- Garcia Martin et al (2006)
 - Metabolic reconstruction of A. phosphatis
 - Anaerobic phase:



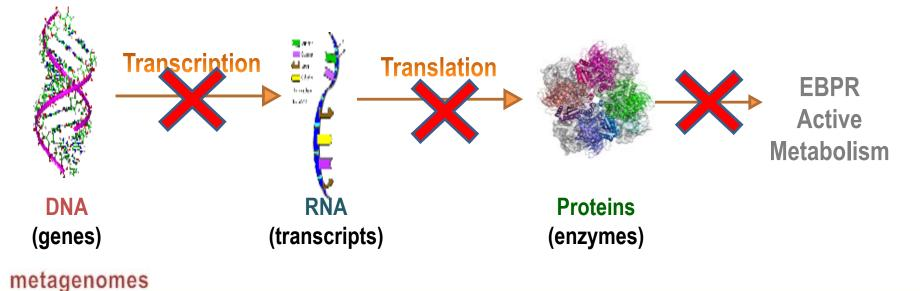
Garcia Martin et al (2006) Nature Biotechnol

- Garcia Martin et al (2006)
 - Metabolic reconstruction of A. phosphatis
 - Aerobic phase:

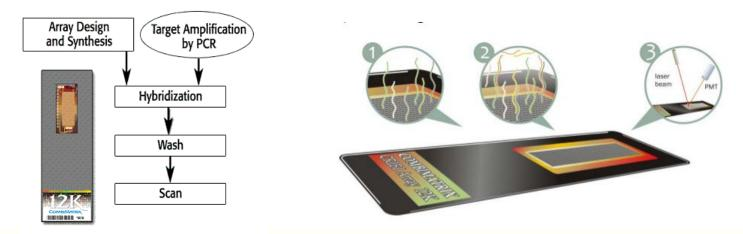


Garcia Martin et al (2006) Nature Biotechnol

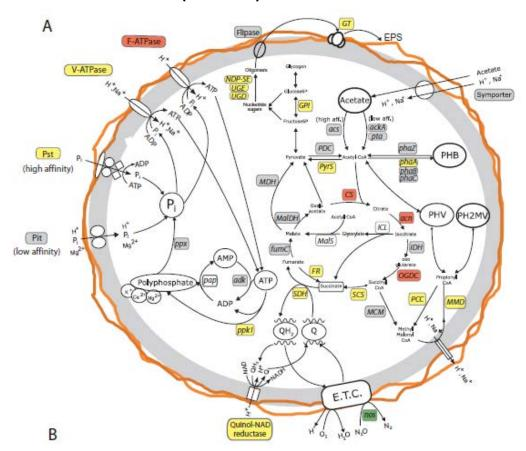
- Thoughts on Garcia Martin et al (2006)
 - Strengths:
 - Novel insights into genetic basis of EBPR w/o culturing
 - Info on metabolism can suggest better cultivation methods
 - Shortcomings:
 - Just a snapshot (sludge collected at end of anaerobic phase)
 - DNA doesn't tell us what genes are expressed and active



- Metatranscriptomics of lab-scale EBPR
 - He et al (2010) Environ Microbiol
 - Lab-scale SBR performing EBPR
 - Two RNA samples collected:
 - anaerobic phase (15 min after acetate addition)
 - early stage of aerobic phase (15 min after switching to aeration)
 - mRNA transcripts measured on Combimatix oligonucleotide microarray



Metatranscriptomics of EBPR
He et al (2010)



Expressed, but not significantly

Expressed more in aerobic sample

Expressed more in anaerobic sample

Not expressed

- Metatranscriptomics of EBPR
 - He et al (2010)
 - Many genes are expressed but not significantly different between samples (i.e., constitutively), possibly because they encode genes that catalyze reversible reactions
 - Genes involved in PHA synthesis, split TCA cycle, and polyp formation were expressed

Quantitative PCR Results

Gene	PDC	phaC	mcm	CS	nos	FR	phaA	PyrS	SDH	ppk1
Ct difference in cDNA and NRTC ¹	17.5	19.4	14	16.4	17.4	20.2	20.3	<mark>21.8</mark>	14	11.8
Fold Change (AE/AN) ²	0.81	1.26	4.09	3.56	0.49	1.7	1.82	1.35	0.51	0.95

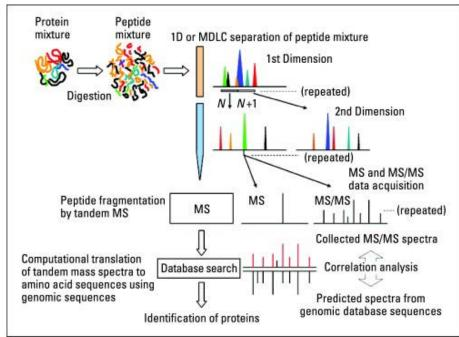
Expressed, but not significantly

Expressed more in aerobic sample

Expressed more in anaerobic sample

Not expressed

- Metaproteomics of Lab-scale (acetate-fed) EBPR
 - Wilmes et al (2008) ISME J
 - Samples were collected at the end of anaerobic and aerobic phases
 - High-resolution community proteomics was accomplished via twodimensional nano-LC by MS/MS analysis using LTQ or LTQ-Orbitap mass spectrometer

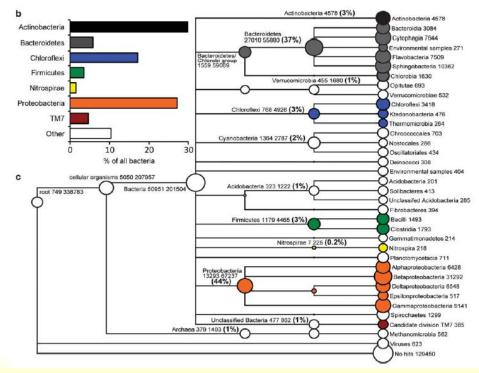


Motoyama and Yates (2008) Anal Chem

- Metaproteomics of Lab-scale (acetate-fed) EBPR
 - Wilmes et al (2008) ISMEJ
 - Despite collecting samples at different times in each phase, the metatranscriptomic and metaproteomic data were in good agreement
 - Metaproteomics found
 - fatty acid degradation and synthesis proteins were highly abundant
 - » suggest possible enrichment strategy based on pre-fermentation of fatty acids to produce VFAs with longer chains than acetate
 - all protein subunits for denitrification (nitrate reductase) were identified, which allow for TCA cycle and glyoxylate shunt pathway to function anaerobically
 - Metaproteomics may be better than metratranscriptomics because it detects the final product of gene expression

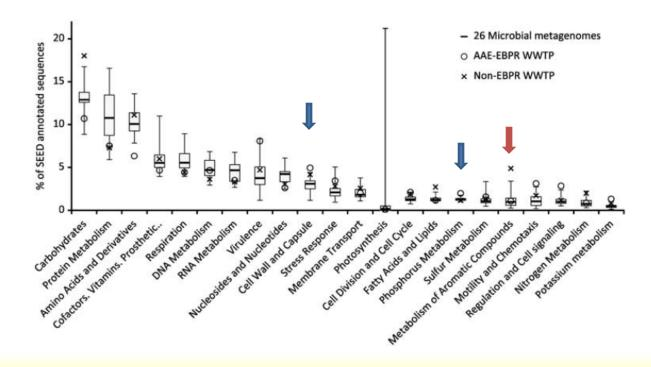
Omics and Molecular Biology of Full-Scale EBPR

- Metagenomics of full-scale EBPR (Denmark)
 - Albertsen (2011) ISME J
 - Comparison of community structure by metagenomics and quantitative FISH shows good qualitative agreement but indicates slight bias



Omics and Molecular Biology of Full-Scale EBPR

- Metagenomics of full-scale EBPR (Denmark)
 - Albertsen (2011) ISME J
 - Comparison of EBPR community to a full-scale, non-phosphate accumulating activated sludge WWTP [Sanapareddy et al (2009) AEM]



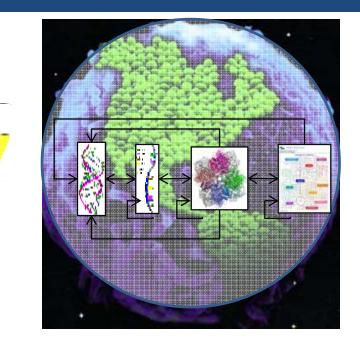
Considerations for Applying Omics to ASP

- Potential Challenges
 - Requires technicians with skills in molecular biology and bioinformatics
 - Requires high-throughput sequencers
 - Requires significant computing power and data storage
 - Time for processing samples, production and analysis of molecular data for omics is not ideal for real-time monitoring

Considerations for Applying Omics to ASP

- Potential Benefits
 - Omics can provide, often novel, insight into the microbial and molecular systems that control the function of environmental biological processes
 - Omics has the potential to revolutionize our approach to studying and engineering biological processes for environmental sustainability
 - Omics could guide developments in the design and operation of ASP to tackle future challenges (e.g., climate change, new regulations, micropollutants)

Final Remarks



- "Omics" can be applied in combination with other methods to study environmental biological processes
- "Omics" can provide insight into the microbial and molecular systems that control the function of environmental biological processes
- "Omics" has the potential to revolutionize our approach to studying and engineering biological processes for environmental sustainability

QUESTIONS?